

Replacing the battery in the EFG1008




two #6 nylon washers

one 5/8" #6-32 aluminum hex standoff



place the 1/8" aluminum bar between the corner bracket and battery (the black, soft side of the bar faces the battery).



screw the #6 2-1/4" machine screw into the #6 standoff, until the battery is held firmly in place.